

# MS79005

# PRESSURE SENSOR DIE (0-0.5 BAR)



- 0 to 50 kPa range (500 mbar or 7.5 PSI)
- Absolute/differential pressure sensors
- RoHS-compatible & Pb-free<sup>1</sup>

# **DESCRIPTION**

The sensor element of the MS79005 consists of a silicon micro-machined membrane. Implanted resistors make use of the piezo-resistive effect to sense the membrane deflection and transform it in an electrical signal. This sensor, which has outstanding linearity and span values, is available in various configurations. The absolute pressure sensor employs a sealed vacuum reference cavity underneath the membrane. The Pyrex glass wafer used for this sealing has a thickness of 0.2 mm (MS79005-A\_0.2) or 0.5 mm (MS79005-A\_0.5). Two gauge versions available: one with a drilled Pyrex glass (MS79005-D) and the other without Pyrex glass (MS79005-S).

### **FEATURES**

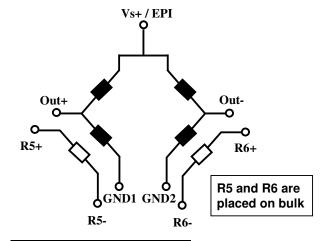
- Uncompensated pressure sensor die
- Output Span 150mV @ 5V
- Temperature Range -40°...+125°C
- Linearity 0.05% (typical)
- Very small Die Size 1.78 x 1.78mm (MS79005-A)
- Low Cost, High reliability

### **APPLICATION**

- For absolute or differential pressure sensor systems
- Variometers

### **ELECTRICAL CONNECTIONS**

Positive output for pressure applied topside



Vs+: Supply voltage of Wheatstone bridge

Epi: Connection of epitaxial layer (membrane)

Out-: Negative output
Out+: Positive output

GND1 : Ground GND2 : Ground

R5+: Reference Resistor 5: positive access

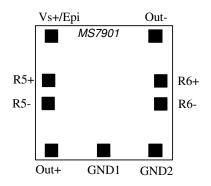
R5-: Reference Resistor 5: negative access

R6+: Reference Resistor 6: positive access
R6-: Reference Resistor 6: negative access

<sup>&</sup>lt;sup>1</sup> The European RoHS directive 2002/95/EC (Restriction of the use of certain Hazardous Substances in electrical and electronic equipment) bans the use of lead, mercury, cadmium, hexavalent chromium and polybrominated biphenyls (PBB) or polybrominated diphenyl ethers (PBDE).



# **BOND PAD CONFIGUTRATION**



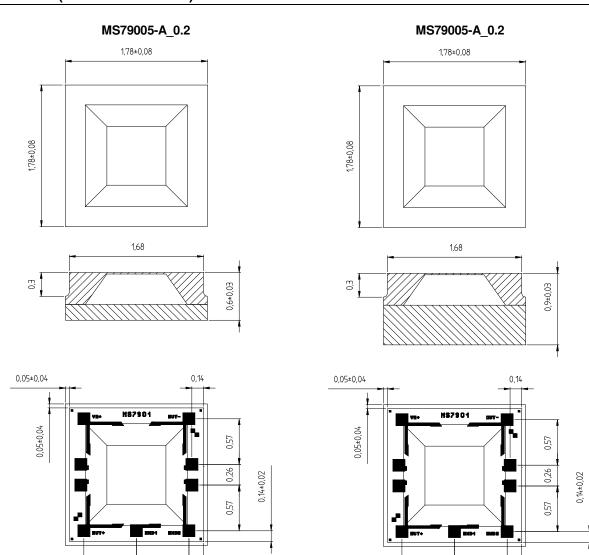
### Important remarks:

As the sensing elements are diffused resistances, the voltage applied on the ground pads (GND1 and GND2) has to be lower than the voltage applied on supply voltage pad (Vs+).

The epitaxial layer is connected to the Vs+ pin under the pad.

Gold ball bonding or aluminium wedge bonding can be used to wire-bond the sensor. The quality of the wire-bonding is equipment and process dependant. For this reason, it is strongly recommended that a thorough wire-bonding qualification is made by the end user if the sensor is going to be operated over an extended temperature range.

# **LAYOUT (Absolute sensors)**



Pad opening in passivation is 100 μm

0,66

0,66

0,66

0,66

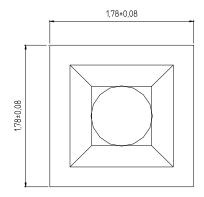
0,18±0,02

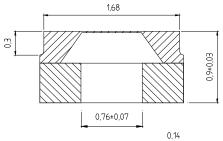
0,18±0,02

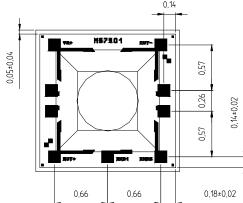


# **LAYOUT (Gauge sensors)**

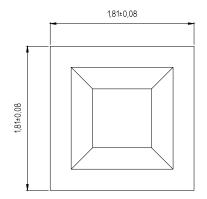
# MS79005-D

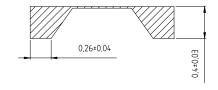


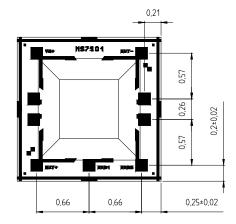




# MS79005-S







Pad opening in passivation is 100 μm

# **FULL SCALE PRESSURE**

kPa	bar	mbar	PSI	atm	mm Hg	m H₂O	Inches H <sub>2</sub> O
50	0.5	500	7.5	0.5	375	5.1	200

# **ABSOLUTE MAXIMUM RATINGS**

Parameter	Symbol	Conditions	Min	Max	Unit
Supply voltage	VS+	Ta = 25 °C		20	V
Storage temperature	Ts		-40	+150	°C
Pressure overload				3	Bar



### **ELECTRICAL CHARACTERISTICS**

(Reference conditions: Supply Voltage VS+ = 5 Vdc; Ambient Temperature Ta = 25 °C)

Parameter	Min	Тур	Max	Unit	Notes
Operating Pressure Range	0		0.5	Bar	
Operating Temperature Range	-40		125	လ	
Bridge Resistance	3.0	3.4	3.8	ΚΩ	1
Full-scale span (FS)	120	150	180	mV	
Zero Pressure Offset	-40	0	40	mV	
Linearity		± 0.05	± 0.2	% FS	2
Temperature Coefficient of Resistance Span Offset	+ 2400 - 1500 - 80	+ 2800 - 1900	+ 3300 - 2300 + 80	ppm/℃ ppm/℃ μV/℃	3, 1
Pressure Hysteresis		± 0.05	± 0.15	% FS	4
Repeatability		± 0.05	± 0.15	% FS	5
Temperature Hysteresis			0.3	% FS	6

### **NOTES**

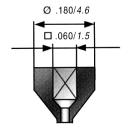
- 1) Reference Resistors R5 and R6 have the same specifications as the bridge resistances.
- 2) Deviation at one half full-scale pressure from the least squares best line fit over pressure range (0 to 0.5 bar).
- 3) Slope of the endpoint straight line from 25 ℃ to 60 ℃.
- 4) Output deviation at any pressure within the specified range, when this pressure is cycled to and from the minimum or maximum rated pressure, at 25 ℃.
- 5) Same as 4) after 10 pressure cycles
- 6) Maximum difference in offset after one thermal cycle from -40 ℃ to +125 ℃.

# **PICKING TOOLS**

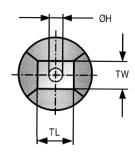
The MS79005 sensors have a sensitive membrane size of 0.74 x 0.74 mm and outer dimensions of 1.78 x 1.78 mm (MS79005-A\_0.2, MS79005-A\_0.5 and MS79005-D) and 1.81 x 1.81 mm (MS79005-S). The pick and place tool has to be of a soft material such as rubber (Hardness 78-97 Shore A). Its external size must fit the sensor and the vacuum cavity must be as large as the membrane itself. Successful tests have been made with specific SPT tools, see SPT drawing and references below.

Ensure that the ejection pins do not touch the membrane for gauge versions.

SPT references	RTR-A1-060x060
External dimension	TL & TW: 0.06 inch /1.52 mm
Internal dimensions	ØH: 0.035 inch / 0.89 mm



Type A



DA79005\_000.doc 000790051447 ECN 1186



### **ORDERING INFORMATION**

Product Code	Туре	Product	ArtNr.
MS79005-A_0.2	Absolute	0.5 bar Pressure Sensors 0.2 mm Pyrex sawn on b/f	7900525022
MS79005-A_0.5	Absolute	0.5 bar Pressure Sensors 0.5 mm Pyrex sawn on b/f	7900525021
MS79005-D	Differential	0.5 bar Pressure Sensors sawn on b/f	7900525121
MS79005-S	Differential	0.5 bar Pressure Sensors sawn on b/f	7900525221

The MS79005 dice are supplied sawn on blue foil, mounted on plastic rings.

# **FACTORY CONTACTS**

#### **Factory and European Sales office**

Intersema Sensoric SA
Ch. Chapons-des-Prés 11
CH-2022 Bevaix
Switzerland

Phone: +41 32 847 9550
+41 32 847 9569
sales@intersema.ch

www.intersema.ch

# **USA**

Measurement Specialties Inc.

1000 Lucas Way

Hampton, VA 23666

USA

Phone: +1 800 555 1551

+1 757 766 4297

e-mail: sales@meas-spec.com

Website: www.meas-spec.com

### **ASIA**

Measurement Specialties (China), Ltd. Phone: +86 755 8330 1004 F1.6-4D, Tian An Development Fax: +86 755 8330 6797

Compound e-mail: <u>pfc.cs.asia@meas-spec.com</u>

Shenzhen, China 518048 Website: www.meas-spec.com

#### NOTICE

Intersema reserves the right to make changes to the products contained in this data sheet in order to improve the design or performance and to supply the best possible products. Intersema assumes no responsibility for the use of any circuits shown in this data sheet, conveys no license under any patent or other rights unless otherwise specified in this data sheet, and makes no claim that the circuits are free from patent infringement. Applications for any devices shown in this data sheet are for illustration only and Intersema makes no claim or warranty that such applications will be suitable for the use specified without further testing or modification.